AGENDA

Fairmont Banff Springs Hotel Banff, Alberta April 10-12, 2025



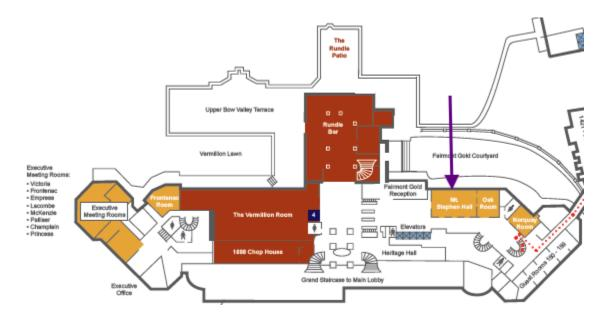
33rd Interdisciplinary Research Conference on Injectable Osteoarticular and Biomaterials and Augmentation Procedures

Registration Desk Hours

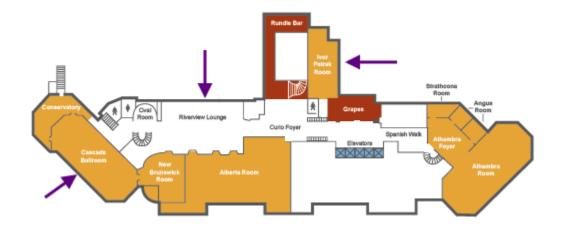
Thursday April 10 from 1730-2000h: Mt. Stephen Hall Foyer 1630-2000h Friday April 11 from 0730-1500h: Oval Room beside Cascade Ballroom Saturday April 12 from 0730-1500h: Oval Room beside Cascade Ballroom

A minimum of 25% of each session will be dedicated to interaction. If you need added support, please email us at <u>info@griboi.com</u> or refer to <u>the GRIBOI website</u>.

Mezzanine Level One – Mt. Stephen Hall



Mezzanine Level Two – Cascade Ballroom, Riverview Lounge and Ivor Petrak



Thursday April 10

0900-1500h Cadaver Lab

Sponsored by Stryker, Philips, Regeltec, SpinaFX, Spine Simplicity Beam Radiology - Trinity Hills 340 Na'a Common SW, Calgary, AB T3H 6A3

Registration is required.

Please inquire if you are interested in participating.

Fairmont Banff Springs Hotel

1800h	Registration Desk is open Mt. Stephen Hall Foyer Mezzanine Level 1
1900h	Welcome Reception Mt. Stephen Hall Cash bar is available Guest tickets can be purchased from our <u>website</u>
1930h	Opening Remarks Dr. Olivier Clerk-Lamalice Dr. Stefano Marcia
2230h	Event Concludes

Friday April 11

0730h	Registration Desk is open Oval Room, Mezzanine Level Two Breakfast Cascade Ballroom and Riverview Lounge, Mezzanine Level Two
0815h	Welcome and Opening Remarks Cascade Ballroom, Mezzanine Level Two Dr. Olivier Clerk-Lamalice Dr. Stefano Marcia
Vertebral Augmentation & Bone Cements: Part One Chair: Dr. Stefano Marcia, Dr. Olivier Clerk and Prof. William Lu	
0830h	Type of Spinal Fracture and their relationship to Treatment Dr. Edward Yoon
0850h	The US Vertebral Augmentation Registry and novel augmentation techniques Dr. Douglas Beall
0910h	Bone Cements Used in Vertebral Augmentation: A State-of-the-art Narrative Review Dr. Reade De Leacy
0930h	First preliminary results from the SOFTBONE-study, comparing outcome of treatment of VCF using a standard bone cement vs a soft bone cement. Dr. Malin Nilsson
0950h	Bioactive injectable biomaterials for orthopedics and beyond Professor Jiang Chang
1010h	Updates of the Stent-Screw Assisted Internal Fixation Technique Dr. Alessandro Cianfoni
1030h	Discussion
1040h	Refreshment Break Riverview Lounge, Mezzanine Level Two Exhibitor Booths are open

Disc Interventions: Part One

1110h	Intradiscal Biologics and Other Biomaterials Dr. Douglas Beall
1130h	Intradiscal Ozone Dr. Alexis Kelekis
1150h	Nucleus augmentation mitigates disc degeneration in a goat model and decreases pain scores in clinical pilot trial Dr. Erik Brewer
1210h	Expert Level Discoplasty: Indications, Pearls and Pitfalls Dr. László Kiss
1230h	Discussion
1240h	Lunch Riverview Lounge and Cascade Ballroom, Mezzanine Level Two Exhibitor Booths are open
1300h	Presentation from Stryker Speaker and topic forthcoming Cascade Ballroom
1330h	Free time
Segmental I	Instability
1400h	Spine Anatomy and Biomechanics Dr. Mark Driscoll
1420h	Accurately Diagnosing Spinal Instabilities: Challenges and Opportunities Dr. John Hipp
1440h	Imaging and grading Spinal Canal Stenosis: A Multimodal Approach to Diagnosis and Imaging Professor Ana Mafalda Reis
1500h	Percutaneous treatment of lumbar spinal stenosis and instability Dr. Stefano Marcia

1520h	Discussion
1530h	Refreshment Break Riverview Lounge, Mezzanine Level Two Exhibitor Booths are open
1600h	V-Strut: biomechanical, finite element analysis and early clinical data Dr. Reade De Leacy
1620h	Struggling to Navigate the Medical Device Regulatory Maze? A Startup Regulatory Affairs Survival Guide Louis-Paul Marin
1640h	Innovations in Bioinks and 3D Bioprinting for Tissue Engineering and Regenerative Medicine Dr. Keekyoung Kim
1700h	A Novel Surgical Planning System Using AI Model for bone voids filler injection for elderly patients Professor William Lu
1720h	Discussion
1740h	Closing Remarks Conclusion of Day One
GRIBOI Celeb Ivor Pe	
1845h 1915h 1930h	Cocktails. Cash bars are available. Seating begins Dinner is served

Saturday April 12

0715h	Registration Desk is open Oval Room, Mezzanine Level Two Breakfast
	Cascade Ballroom and Riverview Lounge, Mezzanine Level Two
0730h	General Assembly for all members
0800h	Presentation from Stryker Speaker and topic forthcoming Cascade Ballroom
0820h	Welcome and Opening Remarks Cascade Ballroom, Mezzanine Level Two Dr. Olivier Clerk-Lamalice

Implants and Instability

0830h	Osseointegrative Implants Dr. Jacob Flemming
0850h	NanoCement™: An Innovative Bone Void Filler with Smart Drug Delivery for Regenerative Healing Dr. Sumrita Bhat
0910h	Functionalization of biomimetic apatite-based injectable cements for bone filling and repair Professor Christèle Combes
0930h	Instability: Micro & Macro instability (attending virtually) Dr. Luigi Manfre
0950h	SI Joint Fusion in 2025: New approaches and pitfalls Dr. Dana Dunleavy
1010h	Osteo inductive Trabecular porous 3D Ti cage from the concepts to the clinical application (attending virtually) Dr. Gianluca Maestretti
1030h	Discussion

1040h	Refreshment Break Riverview Lounge, Mezzanine Level Two Exhibitor Booths are open
Disc Interve	ntion: Part Two
1110h	Imaging of Discogenic and Vertebrogenic Pain Dr. Levi Chazen
1130h	Basivertebral Plexus Ablation: Indications, clinical data and challenges/pitfalls Dr. Dan Nguyen
1150h	Intradiscal Electrical Stimulation Mediated Tissue Healing Dr. Olivier Clerk
1210h	Novel Intradiscal Implant: Intralink Adam Rogers
1230h	Discussion
1240h	Lunch Cascade Ballroom, Mezzanine Level Two Exhibitor Booths are open
Innovation i	n Interventional Spine
1330h	Updates and New applications in Neuromodulation Dr. Alaa Abd-Elsayed
1350h	The Role of Proteoglycan 4 in maintaining dural homeostasis Dr. Roman Krawetz
1410h	Tarlov Cysts and Interventional Treatments Dr. Kieran Murphy
1430h	Bioactive Injectable Materials for Vertebroplasty Professor Haobo Pan
1450h	Is a low extracellular calcium level an important link between dystrophic calcification and heterotopic ossification? Dr. Marc Bohner

1510h	Potential anticancer activity of biomaterials combined with drugs Professor Jean-Michel Bouler
1530h 1540h	Discussion Refreshment Break Riverview Lounge, Mezzanine Level Two Exhibitor Booths are open
1600h	Presentation from Stryker Speaker and topic forthcoming Cascade Ballroom
Intervention Chair: Professo	al Pain Management or Haobo Pan
1610h	Demystifying RF Ablation: Exploring Monopolar And Bipolar Lesion Dynamics Dr. Samuel Peter
1630h	Engineering Multifunctional Biomaterials with Antifouling and Biomimetic Properties Dr. Maryam Badv
1650h	Machine learning design of biodegradable Zn alloys and topological design of Zn scaffolds Dr. Lu-Ning Wang
1710h	Embolization of peripheral joints and tendons Dr. Dan Holzwanger
1730h	Discussion
1740h	Closing Remarks and Conclusion of Conference Conference Passport Draw
1815h	Sponsored Dinner and Presentation hosted by Stryker – off site More information to come

Our Distinguished Presenters



Dr. Alaa Abd-Elsayed, MD, MBA, MPH, CPE, FASA Medical Director, UW Health Pain Services Medical Director, UW Pain Clinic Chronic Pain Physician and Associate Professor of Anesthesiology University of Wisconsin-Madison, USA

Dr. Alaa A. Abd-Elsayed is an anesthesiologist in Madison, Wisconsin. He is affiliated with UW Health University Hospital and Sauk Prairie Hospital. Dr. Abd-Elsayed provides chronic pain medicine services as part of the Interventional Pain Management Program at the University of Wisconsin School of Medicine and Public Health. He was appointed to serve on the Wisconsin Medical Examining Board to combat the state's opioid epidemic.



Dr. Maryam Badv

Department of Biomedical Engineering Libin Cardiovascular Institute University of Calgary

Dr. Badv is currently an Assistant Professor in the Department of Biomedical Engineering and a member of the Libin Cardiovascular

Institute at the University of Calgary. She has contributed significantly to the field of biomaterial science and engineering, especially in antifouling biointerface design, development, and testing. After earning her PhD from McMaster University and being honored as the Valedictorian of the 2019 graduating class, Dr. Badv furthered her research at UCLA as an NSERC postdoctoral fellow. During her training, she collaborated with an interdisciplinary team of nanoscientists, engineers, clinicians, and industry professionals to develop multifunctional scaffolds for biomedical applications. The Badv Lab (Translational Biomedical Engineering Laboratory) focuses on translational biomedical engineering research, working at the interface of engineering, medicine, chemistry and biomedical sciences with the aim to develop multifunctions. Throughout her academic journey, Dr. Badv has authored numerous high-impact journal articles, with some of her innovative work leading to patents.



Dr. Douglas Beall, M.D.

Fellow of Interventional Pain Practice (FIPP) Fellow of the Society of Interventional Radiology (FSIR) Diplomate of the Academy of Integrative Pain Management (DAIPM) Chief of Services, Comprehensive Specialty Care; Director of Research Clinical Investigations LLC.

Douglas P. Beall, MD, is board-certified in Diagnostic Radiology, has an

added fellowship in Musculoskeletal Radiology, is a Diplomate of the American Academy of Pain Management and is a Fellow of the Society of Interventional Radiology and Interventional Pain Practice and board certified by the World Institute of Pain. He is currently in private practice focused on interventional pain management and minimally invasive surgical procedures.



Dr. Sumrita Bhat

CEO and Founder Conlis Global Inc.

Dr. Sumrita Bhat is a translational research professional specializing in business innovation, regulatory affairs, and biomaterial development for orthopedic applications. With extensive experience in experimental models, she has worked across in vitro, ex vivo, and animal models, focusing on material implantation, data acquisition, and functional tissue engineering to

advance regenerative medicine.

Her expertise lies in implantable medical devices, orthopedic biomaterials, and in vitro diagnostic devices (IVDDs), with a strong foundation in FDA Class II and III regulatory pathways. She has a proven track record of ensuring compliance with global regulatory standards while driving the clinical translation of novel biomaterials.

A passionate researcher, Dr. Bhat is committed to transforming innovative concepts into clinically viable products that improve patient outcomes. She is highly skilled in safety assessments, regulatory strategy, and industry compliance, making her a key contributor to discussions on biomaterials, implantable devices, and regulatory affairs.

In her current role as a CEO of Conlis Global, Dr. Bhat actively collaborates with research institutions, clinical experts, and regulatory bodies to translate cutting-edge biomaterial innovations into clinical applications. Her work integrates nanotechnology, bioceramics, and drug delivery systems, addressing critical challenges in bone repair and orthopedic surgery.



Dr. Marc Bohner PhD EPFL, PhD h.c. U. Uppsala, FBSE Research Director, RMS Foundation Bettlach, Switzerland

Dr. Bohner holds a MSc and PhD degree from the Swiss Federal Institute of Technology of Lausanne (EPFL; 1990, 1993). His career included positions as postdoctoral fellow at the University of Utah,

and the Swiss Federal Institute of Technology of Zurich (ETH). In 1998, he joined RMS Foundation, a private research and testing lab located in Bettlach, Switzerland. Currently, he serves as a research director. His interests include the synthesis, production, and use of calcium phosphates for bone repair.

He holds over fifteen distinct patents, is the inventor of 4 commercial products, and has published and presented widely in his field (>140 articles; h = 56-67). He has given 150 invited lectures in English, French, and German. His teaching positions have included adjunct and affiliated appointments at the University of Sherbrooke (2004 – 2019), the University of Berne (2011 - present), and ETH (2009 - present).

His services to the scientific community include activities in publishing (Editor of Acta Biomaterialia; 2008 []; IF (2023) = 9.6), funding agencies (Member of the Research Council of the Swiss National Science Foundation (SNSF; 2016 – present)), and scientific societies (Secretary, vice-president and president of the Swiss Society for Biomaterials (SSB+RM; 2004 -2012); Secretary and president of the Groupe de Recherche Interdisciplinaire sur les Biomatériaux Ostéo-articulaires Injectables (GRIBOI; 2007 – 2016); Secretary and then treasurer of the European Society for Biomaterials (ESB: 2013 – 2021); Secretary of the International Union of Societies for Biomaterials Science and Engineering (IUSBSE; 2024 – present). Marc Bohner has also been active in congress organizations, in particular as chair or co-chair of the annual congress of SSB+RM (2005), GRIBOI (2006, 2023), ESB (2009), and ISCM (2023). His work and services have been recognized by SSM+RM ("honorary life membership", 2013), the "International Society for Ceramics in Medicine" (ISCM: "Racquel LeGeros Award", 2014), GRIBOI ("honorary president", 2016), ESB ("Georges Winter Award", 2023), the IUSBSE (Fellowship, 2024), and the University of Uppsala (Dr. h.c., 2024). Marc Bohner is among the top 60 scientists in Biomedical Engineering according to the Stanford database (https://dx.doi.org/10.17632/btchxktzyw).



Prof. Jean-Michel Bouler

Directeur de l'Unité de Recherche - Research Institute Director Laboratoire CEISAM - UMR 6230 CNRS - Nantes Université

Jean-Michel Bouler was appointed as full-Professor in the Department of Materials Science (Dental College - University of Nantes) in September 2005 after serving as Assistant-Professor since 1999. He completed a BSc and a MSc in chemistry respectively at University of Nantes, France and University of Wales, U.K. before joining a Biomaterials Research Center at INSERM to study for a PhD in bioceramics. Prof. Bouler was then asked to run the BIOMAT Group within this INSERM Unit focused in Bone & Dental Tissue Engineering from 1999 till 2014. Then he joined a larger CNRS Research Institute (CEISAM UMR 6230, https://ceisam.univ-nantes.fr) where he develops hybrid CaP biomaterials able to release specific therapeutic agents. Areas of particular interest in his group include the synthesis and characterisation of novel drugcombined calcium phosphate matrices with the objective of systematically studying the biological effects of the association of various drugs and/or ions with calcium phosphate biomaterials. Research in this field was funded through numerous National Research Programs involving academic labs, clinical centers and private companies. These collaborations have led to 9 patents and patent applications and some specific systems are now being taken forward to clinical applications and CE/FDA agrements.

Since January 2017, Prof. Bouler has been appointed Director of the CEISAM Research Institute. Jean-Michel Bouler has been a consultant to major orthopedic groups for over 15 years and has co-financed three biotech companies (Biomatlante in 1995, Graftys in 2005 and Biomadvanced Diagnostics in 2021).

Prof. Bouler has taken part in several scientific panels evaluating biomaterials programs for the Agence Nationale pour la Recherche (ANR, France), the Fundação para a Ciência e a Tecnologia (FCT, Portugal) and for European Framework Programs.




Erik Brewer, Ph.D

Polymer Engineer; ReGelTec, Inc., Baltimore, MD, USA Associate Teaching Professor, Chair of Innovation and External Partnerships; Rowan University, Glassboro, NJ, USA

Erik Brewer is a polymer chemist at ReGelTec and inventor of HYDRAFIL, a minimally invasive spinal implant for the treatment of degenerative disc disease, currently undergoing an FDA pivotal clinical


trial. In addition to his role at ReGelTec, Dr. Brewer serves as an Associate Teaching Professor and Chair of Innovation and Industry Partnerships at Rowan University in Glassboro, New Jersey. At Rowan, he fosters collaborations between healthcare partners and university resources, creating student and investigator-driven teams to develop innovative engineering solutions that address real-world challenges in healthcare. A graduate of Drexel University (BS-MS '07, PhD '14) in Chemical Engineering, Dr. Brewer previously worked as an Associate Scientist in the Biopharmaceutics division at Merck.



Professor Jiang Chang, PhD, FBSE, FRSC, AIMBE Fellow Professor Biomaterials and Tissue Engineering Research Center Shanghai Institute of Ceramics, Chinese Academy of Sciences Shanghai, China

Professor and founder of the Biomaterials and Tissue Engineering Research Center of the Shanghai Institute of Ceramics, Chinese

Academy of Sciences (2000-2022), Fellow of International Union of Societies for Biomaterials Science and Engineering (FBSE), Fellow of Royal Society of Chemistry (FRSC), and Fellow of American Institute of Medical and Biological Engineering (AIMBE). Ph.D in 1991 in Chemistry from the Technical University of Darmstadt in Germany. Post Doctoral Research Fellow at the Medical University of Luebeck in Germany (1991-1993); Research fellow at the School of Medicine, University of Auckland in New Zealand (1993-1997); Research Assistant Professor in the Medical School at New York University (1997-1999); Research scientist at Johnson & Johnson (1999-2000); Professor and director of Biomedical Materials Research Center, Wenzhou Institute, University of Chinese Academy of Sciences (2020-now). Vice president of the Interdisciplinary Research Society for Bone and Joint Injectable Biomaterials (GRIBOI). His research focuses on bioactive materials including bioceramics and composites for tissue regeneration, tissue engineering and disease therapy. Professor Chang has over 500 scientific papers published in international peer-reviewed scientific journals (with more than 36000 citations and H-index 112) and 70 patents.



Dr. J. Levi Chazen, MD

Professor of Radiology, Weill Cornell Medicine Director of Spine Imaging, Hospital for Special Surgery President, American Society of Spine Radiology Senior Editor, American Journal of Neuroradiology

Dr. Chazen is a Professor of Radiology at Weill Cornell Medicine and the Director of Spine Imaging at the Hospital for Special Surgery in

New York City. He is Past-President of the American Society of Spine Radiology and the Senior Editor for Spine Imaging and Image-Guided Interventions at the American Journal of Neuroradiology.



Dr. Alessandro Cianfoni, MD, PhD

Alessandro Cianfoni, MD, is a diagnostic and interventional neuroradiologist, currently serving as the Head of Neuroradiology at the Neurocenter of Southern Switzerland-EOC in Lugano, Switzerland. He completed his medical studies at the Università Cattolica del Sacro Cuore in Rome where he also specialized in Radiology and served as staff neuroradiologist. He has held a position as Senior Clinical Fellow at the University of California, San Diego, and he served as Associate Professor of Neuroradiology at the Medical University of South Carolina. He completed a PhD at University of Maastricht – NL on minimally invasive vertebral body reconstruction. Since 2021 he is a Titular Professor in Neuroradiology at the University of Bern - Switzerland. His research focuses on neuroradiology, stroke treatment, and minimally invasive spinal interventions.



Dr. Olivier Clerk, MD, MSc, FRCPC, FIPP Beam Interventional & Diagnostic Imaging ASNR - Spine Interventional Council

Dr. Clerk is the Chief Medical Officer and Founder of Beam Radiology, Calgary, Canada as well as a Neuroradiologist and musculoskeletal interventionalist. His expertise is in diagnosing spine pathologies and performing image guided interventional treatments. He is Board

Certified in Diagnostic Radiology by the Royal College of Physicians and Surgeons of Canada and Interventional Pain Management by the World Institute of Pain (Fellow of Interventional Pain Practice). He is an associate member of McCaig Institute for Bone and Joint Health in Calgary, an inaugural member of the Interventional Spine Council of the American Society of Neuroradiology (ASNR), and an Interventional Pain Management Committee Leader of the Society of Interventional Radiology (SIR)



Professor Christèle Combes

Professeur des universités chez Toulouse INP-ENSIACET Toulouse, Occitanie, France

Christèle Combes received her PhD in Materials Science at the Institut National Polytechnique de Toulouse (INPT, France) in 1996. In 1997, she held a postdoctoral position at the Ecole Polytechnique de Montréal (Canada) dedicated to the development of polysaccharide based hydrogels for cartilage substitution and repair. Since 1998, she has been a teacher-researcher at the Ecole

Nationale Supérieure des Ingénieurs en Arts Chimiques et Technologiques (ENSIACET).

Currently professor, head of the Materials Science and Engineering Department of ENSIACET-Toulouse INP (since 2015), she has been at the head of the "Phosphates, Pharmacotechnics, Biomaterials" research group of the CIRIMAT laboratory from 2007 to 2015. Her research focuses on calcium phosphate and calcium carbonate based biomaterials and biomineralizations to substitute and/or repair bone defects and to go towards better understanding the formation of normal and pathological calcifications.

She has been the treasurer of the GRIBOI association from 2010 to 2024 and in the scientific committee of the International Society for Ceramics in Medicine since 2014. Professor Christèle Combes has over 110 scientific papers published in international peer-reviewed

scientific journals and 8 patents.



Dr Reade De Leacy MBBS (Hons) FRANZCR

Associate Professor Departments of Neurosurgery & Radiology Director of Cerebrovascular Services Mount Sinai Queens Cerebrovascular Center, Mount Sinai Health System

Reade De Leacy, MD, is an Associate Professor of Neurosurgery and Radiology in the Cerebrovascular Center at The Mount Sinai Hospital,

the Director of the Neurointerventional Spine program and Co-director of the Neuroendovascular surgery fellowship at Mount Sinai. Additionally, he serves as Director of Cerebrovascular Services at Mount Sinai Queens.

A specialist in diagnostic and interventional neuroradiology, Dr. De Leacy is board certified in both diagnostic radiology and neuroradiology by the American Board of Radiology. He completed his fellowship trainings in neuroendovascular surgery/neurointerventional radiology and separately diagnostic neuroradiology at The Mount Sinai Hospital. He also completed fellowship training in interventional radiology at St. Vincent's Hospital in Melbourne, Australia and in musculoskeletal MRI and sports medicine intervention with Qscan Radiology Clinics in Queensland, Australia.

Dr. De Leacy obtained his medical degree and graduated with honors from the University of Queensland, Australia. In 2012, he completed his specialist training becoming a fellow of the Royal Australian and New Zealand College of Radiologists, where he earned the prestigious Uhr Clarke Bursary and HR Sear Prize awards as the highest-ranked graduate from both diagnostic radiology and radiation oncology in Australia, New Zealand, and Singapore.



Mark A. Driscoll, Eng., Ph.D.

Associate Professor, Department of Mechanical Engineering Canada NSERC Chair Design Engineering for Interdisciplinary Innovation of Medical Technologies Chwang-Seto Faculty Scholar Director of Musculoskeletal Biomechanics Research Lab

Mark Driscoll is a Professor of Mechanical Engineering at McGill University, in Montreal, Canada. His published research focuses on the biomechanics of the spine from the perspective of devising an improved understanding of stability, diagnostics, or treatments – having a particular focus on the involvement of soft tissue such as fascia. Dr. Driscoll is the Natural Sciences and Engineering Research Council of Canada Chair for Design Engineering for Interdisciplinary Innovation of Medical Technologies. He directs the Musculoskeletal Biomechanics Research Lab at McGill and co-directs the Otrhopeadic Research Lab and the Montreal General hostpial. Dr. Driscoll has received many awards for his research and corresponding inventions which serve in assisting people with disabilities around the world.



Dr. Dana Dunleavy, MD

Dana Dunleavy, MD, is an interventional radiologist who has performed hundreds of minimally invasive procedures to treat neurological, orthopedic, oncological, and gynecological conditions. In addition to his role as medical director of Atlas Interventional Radiology, he also currently serves as the medical director of the Interventional Radiology program at <u>Olean General Hospital</u>.

Dr. Jacob W. Fleming, MD



Interventional Musculoskeletal Radiologist, Vascular and Interventional Specialists of North Texas Host, BackTable MSK Adjunct Clinical Assistant Professor of Radiology, UT Southwestern Medical Center, Dallas, Texas

Dr. Fleming is a practicing interventional musculoskeletal radiologist in

Dallas, Texas. He obtained his medical degree at Vanderbilt University School of Medicine, followed by surgical internship at Methodist Hospital Dallas, residency in diagnostic radiology at University of Texas Southwestern, and fellowship in interventional musculoskeletal radiology under the direction of Dr. Douglas Beall. His primary clinical interests are osteoporosis and skeletal augmentation, degenerative disc disease, and novel techniques for minimally invasive fusion and fracture repair.



Dr. John A. Hipp, Ph.D Chief Scientist Medical Metrics, Inc.

Dr. Hipp received his Ph.D. in Biomedical Engineering from Rensselaer Polytechnic Institute in 1986. He spent several decades in academia, initially at a biomechanics laboratory in Boston, and later directing the Spine Research Laboratory at Baylor College of Medicine (BCM) in

Houston. While at BCM, he developed a more precise method for measuring intervertebral motion, which led to the creation of Medical Metrics, Inc. (MMI) to commercialize that technology.

Today, MMI operates as an imaging core laboratory, and has supported hundreds of spinerelated research studies—including many FDA-regulated trials. Dr. Hipp has served as MMI's Chief Scientist since its founding, continuing his research to develop and validate intervertebral motion and alignment measurements that may improve the diagnosis and treatment of spinal disorders.



Dr. Dan Holzwanger, MD

Daniel J. Holzwanger, MD, is a physician specializing in Vascular and Interventional Radiology. He is an Assistant Professor of Radiology at Weill Cornell Medicine and an Assistant Attending Radiologist at the NewYork-Presbyterian Hospital-Weill Cornell Campus.

Dr. Holzwanger graduated from Cornell University where he earned his

BS in Biological Sciences in 2009 and received his MD from Weill Cornell Medical College in 2013.

Following internship at New York Hospital Queens, Dr. Holzwanger trained as a resident in Diagnostic Radiology from 2014 to 2018 at NewYork Presbyterian-Cornell, where he served as Chief Resident from 2017-2018. He then completed a fellowship in Vascular and Interventional Radiology from 2018 to 2019 at Vanderbilt University Medical Center and returned to join the faculty at Weill Cornell Medicine in July 2019.

He has published peer reviewed journal articles and textbook chapters within the field of radiology and his clinical interests include the minimally invasive treatment of benign and malignant tumors, vascular and lymphatic disorders, hepatobiliary diseases, genitourinary diseases, and other conditions.



Dr. Alexis Kelekis MD, PhD, EBIR, FSIR FCIRSE

National and Kapodistrian University of Athens Division of Radiology - Radiotherapy II

Alexis Kelekis currently works at the Division of Radiology -Radiotherapy II, National and Kapodistrian University of Athens. Alexis does research in Radiology, Orthopedic Surgery and Neuroradiology.

Alexis Kelekis is the President of GRIBOI Society (www.griboi.org) He is Member of the Board for SIO (http://www.sio-central.org). He is actively researching on injectable biomaterials for bone lesions, on pain management and on disc disease. Their current project is 'Prospective Randomized Trial between Percutaneous Ozone injection and Surgery for disc herniation'.



Dr. Keekyoung Kim, PhD, Peng

Associate Professor, Schulich School of Engineering, Department of Mechanical and Manufacturing Engineering, University of Calgary

Information forthcoming



Dr. László Kiss Orthopaedic Spine Surgeon National Center for Spinal Disorders Budapest, Hungary

László Kiss, MD, PhD, CIPS is a board-certified orthopaedic spine surgeon and clinical researcher at the National Center for Spinal

Disorders in Budapest, Hungary. After completing his training at Semmelweis University, he advanced his expertise through international fellowships and comprehensive pain management programs. His work, highlighted by publications, reflects his commitment to enhancing minimally invasive spine surgery and innovative biomechanical research.



Dr. Roman Krawetz, PhD

Associate Professor Mc Caig Institute for Bone and Joint Health University of Calgary

Dr. Roman Krawetz leads a research program at the University of Calgary, focusing on stem cell biology and regenerative medicine, particularly in the context of osteoarthritis (OA) and joint repair. His lab investigates tissue-

resident mesenchymal stem cells (MSCs) and their role in cartilage regeneration, using transgenic mouse models to study OA progression and stem cell-based therapies. A major aspect of his work involves identifying novel cellular and molecular mechanisms that contribute to joint degeneration and developing strategies to enhance cartilage repair.

Dr. Krawetz collaborates with multiple research groups to integrate biomechanics, multi-omics analysis, and stem cell bioprocess engineering into his studies. His lab is actively involved in transdisciplinary projects, such as using human dermal MSCs for cartilage repair and evaluating the therapeutic potential of bioreactor-expanded stem cells. Additionally, his research explores the impact of joint injury on endogenous stem cell populations and the potential for cell free-mediated cell signaling in regeneration. By combining basic science with translational research, Dr. Krawetz's program aims to develop innovative treatments for OA, ultimately improving patient outcomes. His work is supported by partnerships with industry and clinical researchers, ensuring a direct path from laboratory discoveries to real-world applications in regenerative medicine.



Professor William Weijia Lu

Shenzhen Institute of Advanced Technology, Chinese Academy of Sciences and EX Ng Chun-Man Endowed Professor in Orthopaedic Bioengineering, the Univesity of Hong Kong, PRC

Prof. Lu was the Professor in Orthopaedic Bioengineering, the University of Hong Kong. He obtained his PhD degree and the "Distinguished Graduate Award" from the University of Waterloo, Canada, in 1994. He joined the

Department of Orthopaedics & Traumatology, The University of Hong Kong (HKU) in 1995 as an Assistant Professor and was promoted to Associate Professor in 2001, and full Professor in 2009. He

was established Orthopaedic Research Centre in 1995 and has served as director. Professor Lu has specific experience in the areas of Orthopaedic Biomechanics, Biomaterials, 3-D Bioprinting-technology as well as Clinical AI related research.

He has achieved substantial international recognition in the area of bioengineering and is widely acknowledged as top 1% scholars (2009-2018) according to ISI's Essential Science Indicators. Professor Lu has consistently secured a significant proportion of the research funding from Hong Kong and He held a number of patents for his innovations and has published more than 290 papers in international Peer Reviewed Journals, with more than 15,000 citations and H-index 70.Prof. Lu has spinoff three companies as co-founder with his PhD students, and he has supervised more than 50 Ph.D students.



Dr. Gianluca Maestretti

Professeur Titulaire Clinique FMH en Orthopédie, Spécialiste en chirurgie spinale Médecin-chef orthopédie Responsable Unité Neuro- spinale HFR Centre de formation en chirurgie spinale HFR Fribourg – Hôpital cantonal



Dr. Luigi Manfre

Secretary General of the European Society of Neuroradiology ESNR European School Of Neuroradiology ESONR Spine Council of the American Society of Neuroradiology ASNR European Radiology Scientific Editorial Board - European Society of Radiology ESR

Director of Minimal Invasive Spine Therapy dept - Mediterranean Institute for Oncology I.O.M., Catania - Italy

Luigi Manfre' is the Secretary General of the European Society of Neuroradiology ESNR (2023) and past Chairperson for Spine Committee and member of the Executive Committee of the European Society of Neuroradiology-ESNR (2017-2023). He is part of the European Board of Neuroradiology EBNR for the European School of Neuroradiology ESONR (2017), inaugural Member of the Interventional Spine Council of the American Society of Neuroradiology (ASNR, 2019), and Member of the Scientific Editorial Board of the European Radiology Journal, official journal of the European Society of Radiology ESR (2021). He is paper Reviewer of "Neuroradiology" journal, "Interventional Neuroradiology Journal INJ" and "Journal of Vascular and Interventional Radiology JVIR". He is a Scientific Member of the ASSR Research and Education Committee (2023-2024).



Louis-Paul Marin Eng., LL.B., LL.M. President and Founder Laval, Quebec

Dual-qualified professional with a unique blend of expertise in engineering and law. With this robust technical and legal foundation, Me Marin possesses an in-depth understanding of product design, manufacturing processes, and quality assurance, complemented by

extensive knowledge of the compliance standards as well as the ever-increasing number of laws and regulations governing the medical industry.

Currently, Me Marin specializes in regulatory affairs for the medical device industry, navigating complex international standards and in drafting contracts useful and essential for building commercial links between the different players in the industry (e.g., quality agreements, distribution agreements, manufacturing agreements, collaboration agreements, contract research agreements, etc.). He excels in ensuring that products meet safety, efficacy, and compliance standards, facilitating seamless market entry and maintaining regulatory approval across multiple jurisdictions.

With a strong commitment to ethical practices and patient safety, Louis-Paul drives innovation and related contracts in the regulatory landscape, ensuring that life-saving technologies reach those who need them most.



Professor Kieran Murphy MB BAO BCH FRCPC FSIR

Professor Kieran Murphy MB BAO BCH FRCPC FSIR graduated in 1986 from the Royal College of Surgeons in Ireland. He completed his Radiology residency and Neuroradiology fellowship at the University of Michigan, and Interventional Neuroradiology fellowship at University of Geneva. From 1998-2008 he was Division Head of Interventional

Neuroradiology at Johns Hopkins. Since 2008 he has been Prof of Radiology at University of Toronto. He holds 81 patents including vertebroplasty systems, bone cements, biopsy systems, and other medical devices to treat spine, neurovascular and disc pathologies. He is a competitive race car drive in modern and vintage race cars, driving for teams in Europe at Spa, Silverstone, and across the US and Canada. His essays have been published in The Toronto Star, The National Post and the Christian Science monitor. His book "The Essence of Invention and the Joy of medical Creativity" is published by Dundurn Press, and is available in books stores and online. H-Index 50. Citations 8015.



Dr. Stefano Marcia

Direttore UOC Radiologia Ospedaliera Direttore Dipartimento dei Servizi P. O. SS Trinità, Cagliari, Italy

Dr. Marcia received his graduate degree in medicine and surgery in 1990 and his board in Radiology in 1995 from the Cagliari University.

He also received a Master's Degree in advanced endovascular techniques from the University of Rome in 2005, a Master's Degree in management of health organizations from Luiss Business school of Rome in 2011, and a Masters in health management from University of Sassari in 2023.

Dr. Marcia is currently the chief of Radiology at SS. Trinità Hospital in Cagliari, Italy. His primary field is spine interventional radiology, and performs treatments for trauma (vertebral fractures), degenerative diseases (disk, facet joint, spinal canal) and tumor ablation. He has also been involved in the development of new devices for the treatment of spinal canal stenosis and tumor ablation.

He is considered as a Key Opinion Leader in spine interventional procedures, and is part of the Interventional Spine Council of American Society of Spine Radiology. Dr. Marcia has published many scientific papers as the first author and contributed his expertise to eight textbooks.



Dr. Dan Nguyen MD

Past President of American Society of Spine Radiology (ASSR) Comprehensive Specialty Care Neuroradiology & Pain Solutions of Oklahoma Interventional Neurological & Musculoskeletal Pain Specialist

Dan T.D. Nguyen, M.D., a President of the American Society of Spine Radiology (ASSR), specializes in Minimally Invasive Pain Management

treatments.

After serving over twenty-five years in Academic Medicine as the Chief of Diagnostic and Interventional Neuroradiology at Georgetown University Medical Center and Penn State University Medical Center, Dr. Nguyen was consistently awarded the highest recognition in Patient Satisfaction by national metrics. Throughout his career, Dr. Nguyen not only ran advanced clinical trials for pain but also published numerous papers detailing Pain Management treatments. Dr. Nguyen is currently practicing at the Oklahoma Spine Hospital, providing advanced Pain Management treatments.

Dr. Nguyen trained at The University of California at Berkeley and The University of Illinois Chicago. He completed his Fellowship at Georgetown University Medical Center and the National Institute of Health (NIH), and he earned his Medical degree at The University of Pittsburgh School of Medicine.



Dr. Malin Nilsson, PhD CEO, Inossia Stockholm, Sweden

Malin Nilsson is an entrepreneur, co-founder of Inossia, material scientist and engineer with a PhD in Orthopedics (Lund University, Sweden) and has co-invented the orthobiologic material Cerament[TM] manufactured by BoneSupport.

Professor Haobo Pan



Shenzhen Institute of Advanced Technology Chinese Academy of Sciences

Prof. Haobo Pan, Vice Director of the Institute of Biomedicine and Biotechnology at the Shenzhen Institutes of Advanced Technology, Chinese Academy of Sciences, Fellow of the International Society for Advanced Materials, Director of the Center for Human Tissue and Organ

Degeneration Research, Director of the Guangdong Biomedical Materials International Joint Research Center, Director of the Guangdong Marine Biomedical Materials Engineering Technology Center, Director of the Shenzhen Key Laboratory of Marine Biomedical Materials. He is engaged in long-term research on orthopedic biomedical materials, published more than 200 papers in qualified journals, including Prog. Mater. Sci., Adv. Mater., Adv. Funct. Mater., Bioact Mater., Nat. Commun., Chem. Eng. J, Adv. Healthc. Mater., and proposed a scientific viewpoint on alkaline regulation of bone metabolism, and provided an important theoretical basis for the design of new orthopedic biomaterials.



Dr. Samuel Peter PhD

Beam Medical, Simulation Specialist

Samuel Peter is a researcher in the field of emerging medical device technologies, involved in the design and development of diagnostic and treatment tools. He is deeply interested in the application of fundamental physics, receiving his PhD in Engineering Physics from McMaster University in 2022 with a focus on improving the optical

properties of fluorescent nanomaterials. He is currently working as a Simulation Specialist at Beam Medical, using finite element modelling to explore the local heating of biological tissues through the use of radiofrequency ablation (RFA) for the purposes of pain relief.



Dr. Ana Mafalda Reis Head of the Neuroradiology Department Pedro Hispano Hospital, Portugal

Neuroradiologist with extensive experience in Diagnostic and Interventional Neuroradiology, specializing in minimally invasive spine interventions. Holds a PhD in Medical Sciences from the University of Porto and serves as Head of the Neuroradiology

Department at Pedro Hispano Hospital. President of the Portuguese Neuroradiology Society and Vice-President of the Portuguese Brain Council. Visiting Professor at the University of Porto, coordinating academic courses in Neuroradiology and History of Medicine. Author of numerous indexed scientific publications and speaker at national and international conferences. Actively involved in advanced imaging research and functional studies. Member of various Portuguese and European scientific societies.



Adam Rogers

Vice President of Regulatory and Engineering Spinal Simplicity

Adam Rogers is Vice President of Regulatory and Engineering at Spinal Simplicity. Adam completed his BS and MEng degrees in Biomedical Engineering at the University of Virginia, graduating with high honors. He is an inventor on over 30 patents, has obtained 13

FDA 510(k) clearances, and is a co-author on peer-reviewed publications of Spinal Simplicity's Minuteman and Intralink technologies.



Tom Hedman, PhD., Spinal Simplicity's Senior Principal Scientist has been involved in orthopedic research and development since 1983, with a focus on soft-tissue biomechanics since 1985. Dr. Hedman is a recognized pioneer in the spine field with over 35 years of experience in both the academic and entrepreneurial realms. He has made over 100 presentations at national and international conferences and has over 65 peer-reviewed published articles. Tom has been a reviewer for

U.S. NIH grants and various technical journals. His graduate bioengineering training was at MIT and the University of Strathclyde. Dr. Hedman is currently an Adjunct Associate Professor in the F. Joseph Halcomb III, M.D. Department of Biomedical Engineering at the University of Kentucky. Tom Hedman currently has more than 40 issued patents, beginning with the first of its kind "2nd generation" disc replacement device (total disc prosthesis) issued in 1988. Prior to joining Spinal Simplicity, Tom's previous roles were the Founder and Chief Science Officer of Intralink-Spine, as well as, the Founder and President of Orthopeutics, LP.



Lu-Ning Wang, Ph.D. P.ENG Professor, Vice President University of Science and Technology Beijing

Prof. WANG Lu-Ning is serving as Vice President (Strategy) of the University of Science and Technology Beijing. He obtained his BEng and MSc in Materials Science and Engineering from University of Science and Technology Beijing and Tsinghua University, respectively. He participated in an interdisciplinary program in the Medical School at University of Alberta

and obtained MSc in Radiology and Diagnostic Imaging and Mechanical Engineering in 2007 and then a PhD degree in Materials Engineering in 2011. He was awarded Natural Science and Engineering Research Council (NSERC) Postdoctoral Fellowship and worked at University of Calgary from 2012-2013.

Dr. Wang joined University of Science and Technology Beijing as a professor in materials science supported by the 1000 Young Talent Plan. His research interests include metallic implant, surface modification and the degradation of metals in physiological culture. He has authored/co-authored over 100 peer-reviewed journal papers and has 50 patents. He also served as a committee member in the 'Thin Coating and its Application' session in TMS. Dr. Wang holds the membership in TMS and Society of Electrochemistry. Dr. Wang has served on the editorial boards of International Journal of Nanomedicine, Journal of Materials Science & Technology and Rare Metals.



Dr. Edward S. Yoon

Chief of Interventional Radiology, Dept. of Radiology Associate Professor of Radiology, Hospital for Special Surgery Associate Professor of Radiology, Weill Medical College of Cornell University

Dr. Edward Yoon is an interventional musculoskeletal radiologist who specializes in novel minimally invasive treatments of the joints and

spine. Dr. Yoon is dual fellowship trained and dual board certified in Diagnostic Radiology and Interventional Pain Management. Dr. Yoon is an active member of North American Spine Society, Spine Intervention Society, American Society of Spine Radiology, Society of Skeletal Radiology, Radiological Society of North America, and Society of Interventional Radiology where he has presented at national meetings. He was a course instructor for the lumbar injection course for the North American Spine Society and is currently serving on the Radiology Section Committee.

Dr. Yoon completed his fellowship in musculoskeletal imaging at HSS after which he trained in interventional musculoskeletal/spine and pain management under Dr. Douglas P. Beall at the Oklahoma Spine Hospital and Summit Medical Center. During his fellowship, Dr. Yoon completed over 700 vertebral augmentation procedures and had extensive training involving intrathecal targeted drug delivery, neuromodulation, interspinous process devices, basivertebral nerve ablation, stem cell allograft augmentation, sacroplasty, axial skeletal

osteoplasty, discography, and radiofrequency rhizotomy.

GRIBOI has received an educational grant from the following:

Platinum Exhibitor



Bronze Exhibitor





Spinal Simplicity





